

Everyday Priorities








Highlights 2021

- Continued transformation including six acquisitions and creation of Consumer Tissue Private Label Europe division
- Price increases implemented and further increases in 2022
- Significant cost savings
- High innovation pace
- E-commerce 14% of sales, corresponding to SEK 17bn
- Increased market shares
- Leading in sustainability with roadmap to Net Zero 2050
- Digital transformation in all areas



Figures 2021

121,867

Net sales SEKm

13,680

Adjusted EBITA¹⁾ SEKm

150

Sales in countries approximately

46,000

Employees approximately



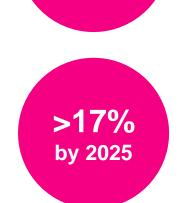
1) Excluding items affecting comparability



Financial Targets and Policies

Annual sales growth¹⁾

Adjusted return on capital employed²⁾



Target

>5%

Policy

Capital structure

Maintain a solid investment grade rating

Dividend

Long-term stable and rising dividends



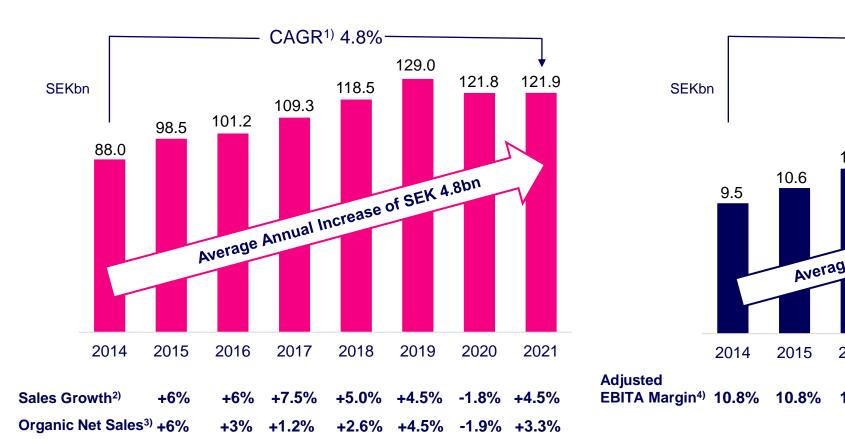
Excluding items affecting comparability



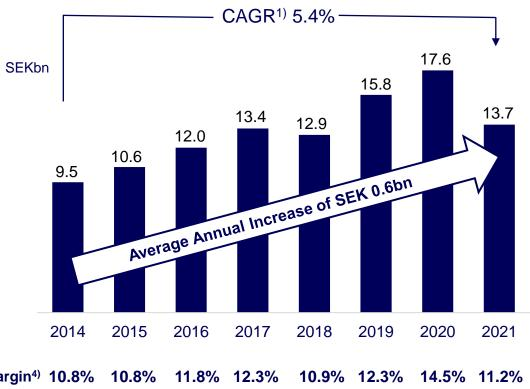
¹⁾ Including organic sales growth and acquisitions

Development of Sales and Profitability

Net Sales







⁴⁾ Excluding items affecting comparability



¹⁾ Compound Annual Growth Rate

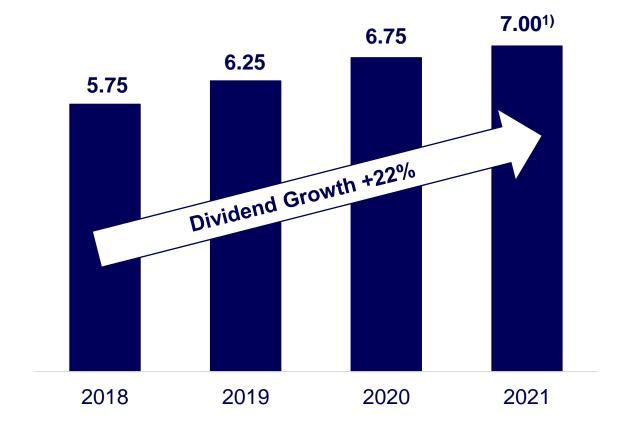
²⁾ Including organic sales growth and acquisitions

³⁾ Net sales excluding exchange rate effects, acquisitions and divestments

Dividend

Proposed Dividend¹⁾





1) Board of Directors Proposal



Strategic Priorities





Value Creating Acquisitions









Hydr\delta\cong fera\cong







Innovations 2021





Sustainable Innovations











Increased Market Shares

Position #1 or #2

~90% of branded sales Increased Market Shares













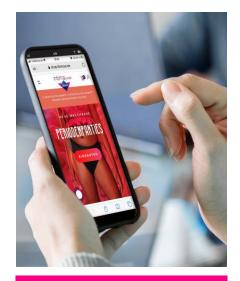








Accelerating Digitalization











Customer & Consumer Interaction

E-commerce

Digital Solutions

Digitalization in Operations

Data Analytics & Capabilities



Leading in Sustainability



Initiatives and Recognitions









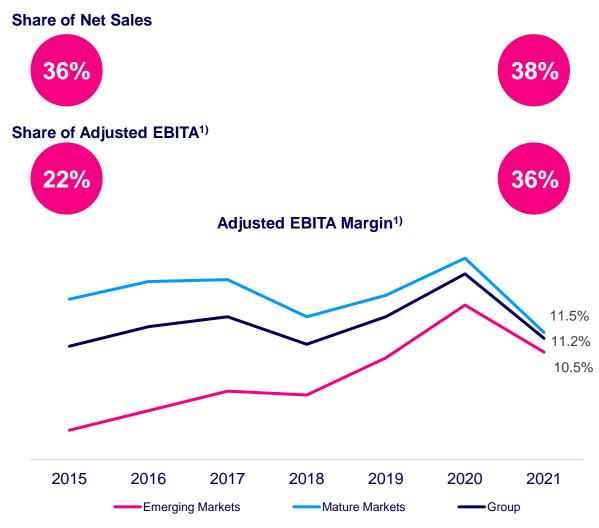








Growing in Emerging Markets










Improving Efficiency

- Cost savings 2019-2021 of SEK 2.8bn
- Manufacturing Roadmap
 Annual cost savings 2021-2025: SEK 0.5bn–1bn
- SG&A
- Cost culture and continuous improvement



New Business Areas

Health & Medical



Incontinence Products Health Care
Wound Care
Compression Therapy
Orthopedics

Consumer Goods



Incontinence Products Retail
Feminine Care

Baby Care

Consumer Tissue Branded/Retail Branded

Division: Consumer Tissue

Private Label Europe

Professional Hygiene



Hygiene Solutions

Tissue

Skin Care

Cleaning & Wiping

Global Market Positions

Health & Medical

Consumer Goods

Professional Hygiene

Incontinence Products #1

Incontinence Products #2

Professional Hygiene #1

Compression Therapy #1

Consumer Tissue #2

Orthopedics #3

Feminine Care #5

Wound Care #6

Baby Care #5





Cutimed®













Delta-Cast®









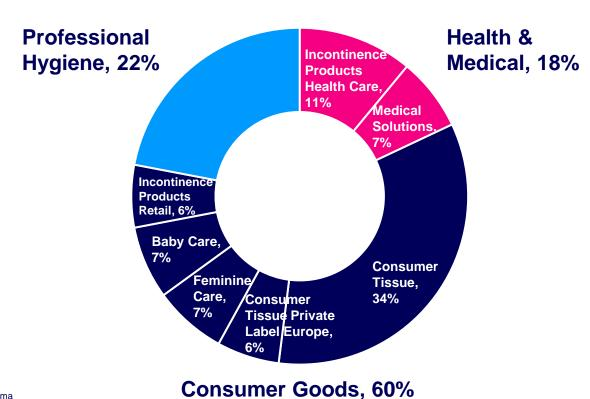


Source: The information has been compiled by Essity for presentation purposes based on data taken from external market sources including but not limited to retail audit companies, Price Hanna Consultants, SmartTRAK, Fastmarkets RISI and national macroeconomic data.

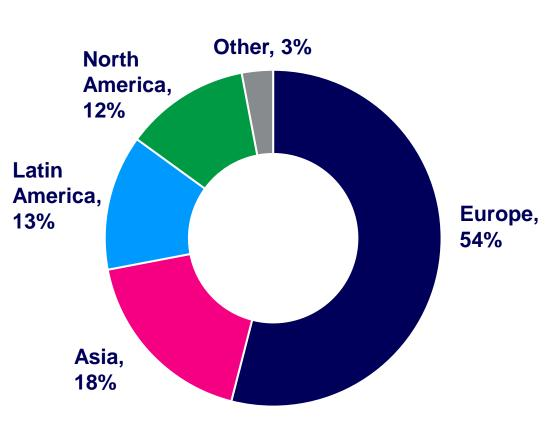


Net Sales Split 2021¹⁾

By Business Area and Category



By Geography



1) Proforma

essity

2022 Priorities

- Price increases
- Cost savings
- Innovation, digitalization and sustainability
- Continued transformation with growth in high return businesses, organically and through acquisitions



Forward-looking Statements

Certain statements in this presentation includes forward-looking statements, including statements reflecting management's current views relating to the growth of the market, future market conditions, future events, financial conditions, and expected operational performance, including, in particular the following: - Our goals, strategies and operational expectations; - Industry trends, future characteristics and development of the markets in which we operate; - Our future liquidity, capital resources, capital expenditures and cost savings; - The expected demand for new products and services as well as plans to launch new products and services including R&D expenditures; - The ability to deliver on future plans and to realize potential for future growth; - The expected performance of strategic cooperation activities and joint ventures; - The time until acquired entities and businesses will be integrated and accretive to income; and - Technology and industry trends including the regulatory and standardization environment in which we operate, competition and customer structure.

The words "believe," "expect," "foresee," "anticipate," "assume," "intend," "likely," "projects," "may," "could," "projects," "will," "should," "would," "would," "projection," "aim," "ambition," "seek," "potential," "target," "might," "continue," or, in each case, their negative or variations, and similar words or expressions are used to identify forward-looking statements. Any statement that refers to expectations, projections or other characterizations of future events or circumstances, including any underlying assumptions, are forward-looking statements.

We caution investors that these statements are subject to risks and uncertainties many of which are difficult to predict and generally beyond our control that could cause actual results to differ materially from those expressed in, or implied or projected by, the forward-looking information and statements.

Risks and uncertainties to which our forward-looking statements are subject include, without limitation: (1) the ability to successfully manage global financial risks, including foreign currency fluctuations, currency exchange or pricing controls and localized volatility; (2) the ability to successfully manage local, regional or global economic volatility, including reduced market growth rates, and to generate sufficient income and cash flow to allow the Company to affect the expected share repurchases and dividend payments; (3) the ability to manage disruptions in credit markets or changes to our credit rating; (4) the ability to maintain key manufacturing and supply arrangements (including execution of supply chain optimizations, and sole supplier and sole manufacturing plant arrangements) and to manage disruption of business due to factors outside of our control, such as natural disasters and acts of war or terrorism; (5) the ability to successfully manage cost fluctuations and pressures, including prices of commodity and raw materials, and costs of labor, transportation, energy, pension and healthcare; (6) the ability to stay on the leading edge of innovation, obtain necessary intellectual property protections and successfully respond to changing consumer habits and technological advances attained by, and patents granted to, competitors; (7) the ability to compete with our local and global competitors in new and existing sales channels, including by successfully responding to competitive factors such as prices, promotional incentives and trade terms for products; (8) the ability to manage and maintain key customer relationships; (9) the ability to protect our reputation and brand equity by successfully managing real or perceived issues, including concerns about safety, quality, ingredients, efficacy or similar matters that may arise; (10) the ability to successfully manage the financial, legal, reputational risk associated with third party relationships, such as our suppliers, distributors, contractors and external business partners; (11) the ability to rely on and maintain key company and third party information technology systems, networks and services, and maintain the security and functionality of such systems, networks and services and the data contained therein; (12) the ability to successfully manage uncertainties related to changing political conditions (including the United Kingdom's decision to leave the European Union) and potential implications such as exchange rate fluctuations and market contraction; (13) the ability to successfully manage regulatory and legal requirements and matters (including, without limitation, those laws and regulations involving product liability, intellectual property, antitrust, privacy, tax, environmental, and accounting and financial reporting) and to resolve pending matters within current estimates; (14) the ability to manage changes in applicable tax laws and regulations including maintaining our intended tax treatment of divestiture transactions; (15) the ability to successfully manage our ongoing acquisition, divestiture and joint venture activities, in each case to achieve the Company's overall business strategy and financial objectives, without impacting the delivery of base business objectives; and (16) the ability to successfully achieve productivity improvements and cost savings and manage ongoing organizational changes, while successfully identifying, developing and retaining key employees, including in key growth markets where the availability of skilled or experienced employees may be limited. For additional information concerning factors that could cause actual results and events to differ materially from those projected herein, please refer to our most recent Annual and Sustainability Report for a better understanding of these risks and uncertainties.

Important factors that could affect whether and to what extent any of our forward-looking statements materialize include, but are not limited to, the factors described above and in the section Risk factors in the most recent Annual and Sustainability Report and in our quarterly reports. These forward-looking statements also represent our estimates and assumptions only as of the date that they were made and are not to be seen as projections or earnings guidance. We expressly disclaim a duty to provide updates to these forward-looking statements, and the estimates and assumptions associated with them, after the date of this presentation, to reflect events or changes in circumstances or changes in expectations or the occurrence of anticipated events, whether as a result of new information, future events or otherwise.

This presentation does not constitute an offer to sell, or the solicitation of an offer to buy, any of our securities.



Essity 2021

21

ee essity